at S Series

182MM CELLS



SUNERGY USA WORKS LLC

Founded in 2008, Sunergy is a manufacturer of high-performance photovoltaic products. With 12 manufacturing bases and more than 20 branches around the world, the company's business covers modules, photovoltaic power stations and EPC. Sunergy products are available in over 120 countries and regions and are used extensively in ground-mounted power plants, commercial & industrial rooftop PV systems and residential rooftop PV systems.

QUALIFICATIONS AND CERTIFICATES















COMPREHENSIVE CERTIFICATES

IEC61215 / IEC61730 / IEC61701 / IEC62716 / IEC62804 ISO 9001: 2015 Quality management

systems;

ISO 14001: 2015 Environmental management systems;

ISO 45001:2018 Occupational

health and safety management systems;

Sunergy Advantages



Power attenuation rate surpass than industry standards

As the CTC randomization test, our attenuation rate is 1.81%, 0.31% and 0.34% in the 1st,2nd and 3rd year, which is much less than the national standard value of 2% and 0.55%



Overflow tank can be waterproof

The excess silicone will flow into the overflow tank, can reduce 3% water vapor entering the panels.



Stronger frame

The C side of the frame contains curved hook reinforcement, enhanced the mechanical load strength by 10%



Current grading

Current classification effectively avoids 2% power loss caused by current mismatch during installation, achieving max output power

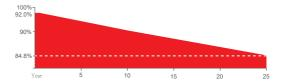


IP68 junction box

IP68 junction box offer perfect waterproof performance

LINEAR PERFORMANCE WARRANTY

- 12 Years Manufacturing Warranty
- 12 Years 92.0% Power Output
- 25 Years 84.8% Power Output

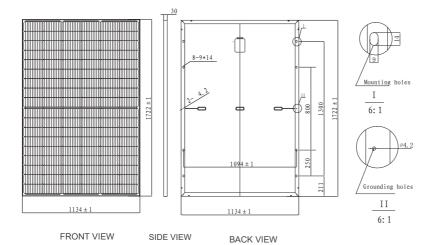








MECHANICAL DRAWINGS

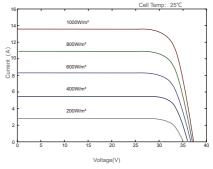


MECHANICAL SPECIFICATION

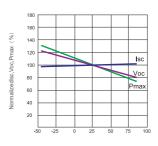
Cell Type	Mono Crystalline 182x91mm
Number Of Cells	108 (6x18)
Dimensions(AxBxC)	1722x1134x30mm
Weights	20.3kg
Glass	3.2mm Tempered Low Iron Glass
Aluminium Frame	Anodised Aluminium
Junction Box	Split Junction Box (IP68 ,three diode)
Connector	Mc4 Compatible
Output Cables	4.0mm²,+300mm,-300mm Customized Length

I-V CURVES





Power voltage current curve at different temperature



Cell Temperature(°C)

PACKING CONFIGURATION

Container	40' HQ
Pieces Per Pallet	36
Pallets Per Container	26
Pieces Per Container	936

ELECTRICAL CHARACTERISTICS

Module Type	405W	410W	415W	420W		
	STC NOCT	STC NOCT	STC NOCT	STC NOCT		
Maximum Power At STC(Pmax)	405W 305.1W	410W 308.9W	415W 312.6W	420W 316.4W		
Short Circuit Current(Isc)	13.77A 11.13A	13.85A 11.19A	13.93A 11.26A	14.01A 11.32A		
Open Circuit Voltage(Voc)	37.4V 35.0V	37.6V 35.1V	37.9V 35.4V	38.1V 35.6V		
Maximum Power Current(Impp)	12.94A 10.55A	13.02A 10.61A	13.09A 10.67A	13.17A 10.73A		
Maximum Power Voltage(Vmpp)	31.3V 28.9V	31.5V 29.1V	31.7V 29.3V	31.9V 29.5V		
Module Efficiency	20.74%	21.00%	21.25%	21.51%		
Power Tolerance	0~+5W	0~+5W	0~+5W	0~+5W		
Maximum System Voltage	VDC 1500V					
Maximum Series Fuse	25A					
Increased Snowload Acc.to lec 61215	5400Pa					
Operating Temperature	-40∼+85℃					
Number Of Bypass Diodes	3					
Norminal Operating Cell Temperature(Noct)	45℃±2℃					
Temperature Coefficient Of Pmax	-0.35%℃					
Temperature Coefficient Of Voc	-0.27%℃					
Temperature Coefficient Of Isc	0.05%℃					

STC: 1000W/m2 irradiance, 25°C cell temperature, AM1.5. NOCT: Irradiance at 800W/m², Ambient Temperature 20°C , wind speed 1m/s .



